Noise Abatement Subcommittee

Review of Noise Complaint Activity

October 24, 2016 Madison, Wisconsin



APR 16 – SEP 16

AIRCRAFT MOVEMENTS

Aircraft Movements	APR 16 – SEP 16	APR 15 – SEP15	% Change
Air Carrier	15,440	14,960	3%
Military	2,829	2,355	20%
General Aviation	24,143	23,940	.01%
Total Movements	42,412	41,255	2%



DCRA HISTORICAL AIRCRAFT OPERATIONS



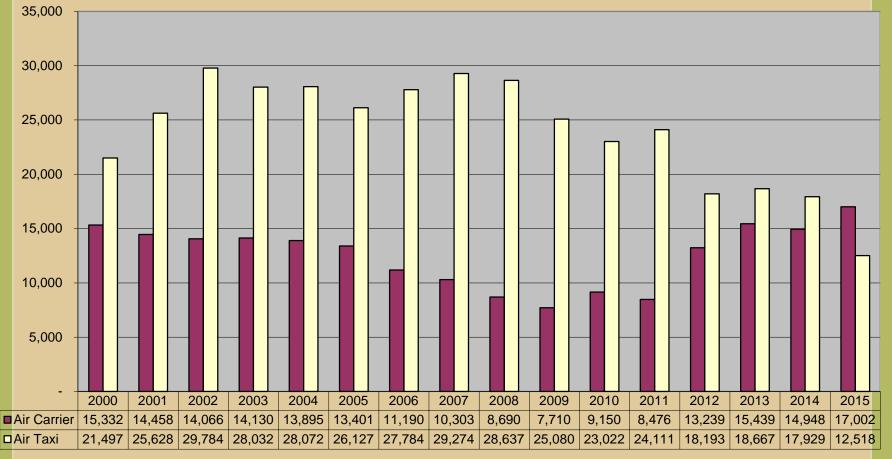


DCRA HISTORICAL OPERATIONS BY AIRCRAFT TYPE

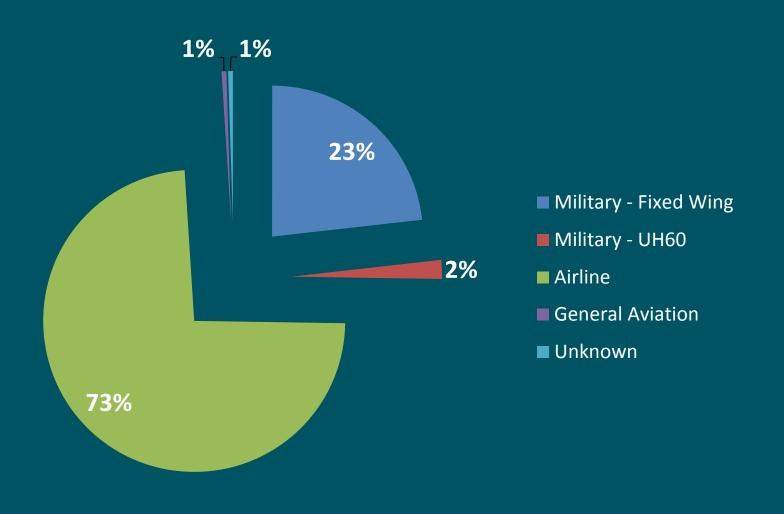




AIR CARRIER (60+) vs AIR TAXI (59)







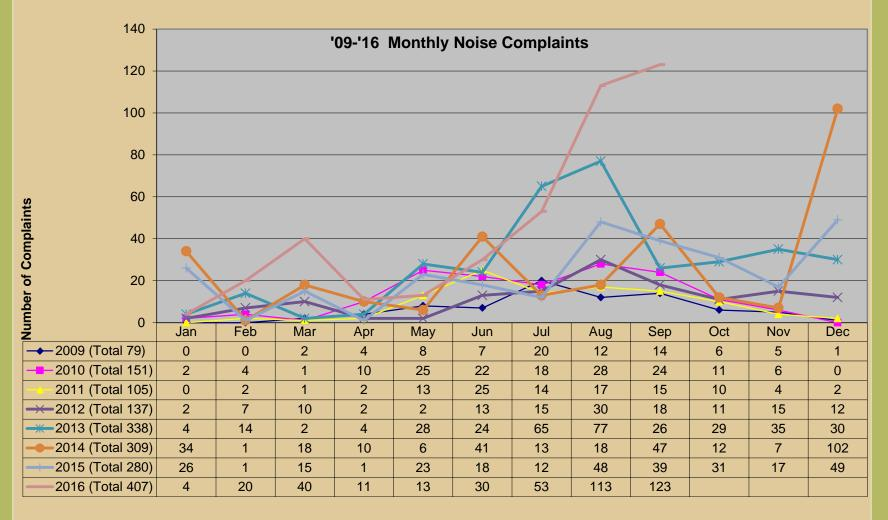


COMPLAINTS BY AREA

	APR 16 –	SEP 16	APR 15 -	SEP 15
Area	Complaints	Callers	Complaints	Callers
Blooming Grove	0	0	0	0
Burke	0	0	0	0
Cottage Grove	0	0	0	0
DeForest	213	1	23	1
Fitchburg	0	0	0	0
Madison	124	36	107	57
McFarland	0	0	0	0
Middleton	0	0	0	0
Monona	6	2	1	1
Stoughton	0	0	0	0
Windsor	0	0	0	0
Verona	0	0	0	0
Waunakee			1	1
Total	343	40	123	30

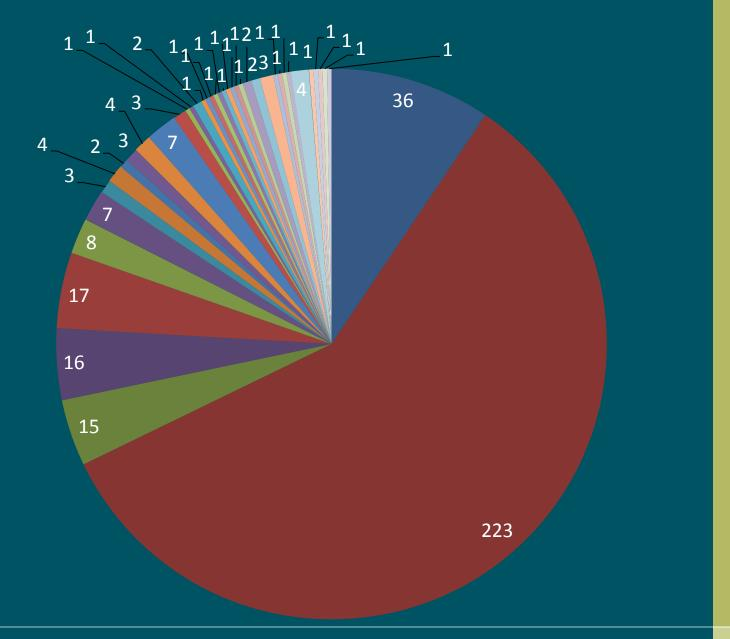


HISTORICAL COMPLAINTS





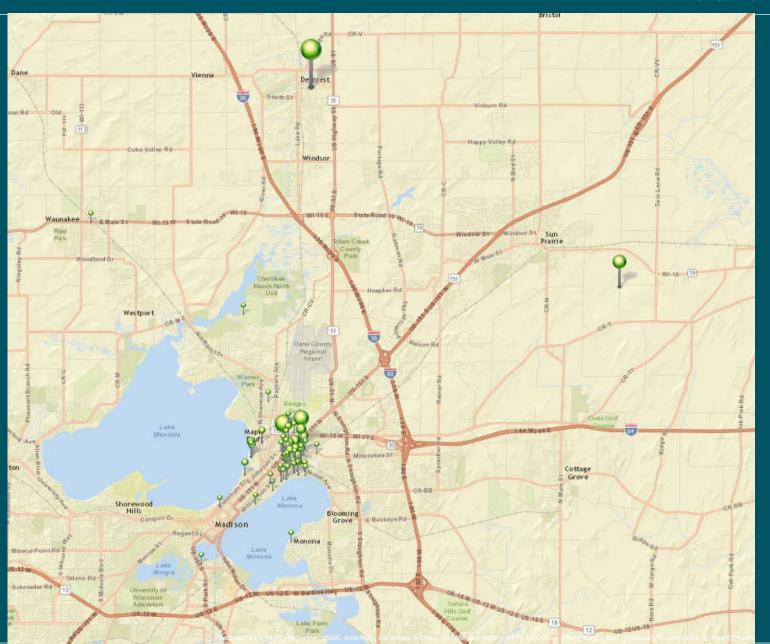
Calls per Household, 2016 YTD





APR 16 – SEP 16

COMPLAINT LOCATIONS





NOISE COMPLAINT CALLS

	APR	MAY	JUN	JUL	AUG	SEP	TOTAL
DAY	11	13	22	27	32	24	129
NIGHT	0	0	8	26	81	99	86
TOTAL	11	13	30	53	113	123	343



APR 16 - SEP 16

COMPLAINT HISTORY

	1	2	3	4	2	9	7	8	6	10	1	12	13	14	15	16	17	18	19	20	21	22	23	24	25	26	27	28	29	30	31
A P R									Α		A								A			A	A					M	G	M M M	
M A Y	A A																Α		A		M				M M M A		Α			M M M	
J U N			M A A	M		M M M	M	Α	A A	A			U	H A A	M M M	M			M M	Α			M M	A A							
JUL						M		M		A 2	MH HH A	M M M	M A A	A A 2	M M M G	M A A	1	M 4		6	M										A
A U G	M							M M M	A A		MM MM MM MM			M M M M	M		M	M M		Α					M					M M G	
	5		8	2				4	3	3		9		2	1		3	2				4	7	6				12	6	1	
S E P	М						A U			М			М	М			A M			Α		A U			M M		M		M M	M U U	
		1	1	4			2				13	9		1	3			25	8	2	3			10	16	3		3			

DANE COUNTY REGIONAL AIRPORT MADISON

A = Airline; G = General Aviation; H = Military Helicopter; M = Military Fixed Wing; U = Unknown

WIND CONDITIONS SUMMARY



- WWIND SEFROM
 THATHE IS OUT THATH
- •VISIBILITY
 GREATER THAN 3
 MILES
- •RUNWAY
 CONDITION IS DRY
- •PILOT COMPLIES WITH VOLUNTARY CONTRA FLOW OPERATION



*National Weather Service

14

Wisconsin Wind Data*

Month	Prevailing Wind	Greater than 5 kts				
Jan	WNW – 11.5	94.0%				
Feb	WNW – 12	93.4%				
Mar	NW – 13	93.9%				
Apr	S – 11.4	93.6%				
May	S – 10.4	93.0%				
Jun	S – 9.7	91.6%				
Jul	S – 9.2	90.1%				
Aug	S – 9.1	88.9%				
Sep	S – 9.8	90.1%				
Oct	S – 10.4	92.2%				
Nov	S – 10.7	94.3%				
Dec	WNW – 12.4	94.0%				
Annual	S – 12.4	92.4%				



NOISE ABATEMENT COMPLIANCE AUDIT

WEATHER / RUNWAY DATA	
WINDS AT 5 KNOTS OR HIGHER ¹	82%
VISIBILITY AT 5 STATUTE MILES OR LESS	5%
RUNWAYS CLOSED ²	18/36 = 389 3/21 = 79 14/32 = 52

¹⁻ Based on METAR weather observations at the time of recorded aircraft operations.



² – Runway closures primarily due to snow and ice control procedures

NOISE ABATEMENT COMPLIANCE AUDIT

RUNWAY USE	
Aircraft observed departing to the North	39.82%
Aircraft observed arriving from the North	56.92%
Aircraft observed departing to the South	59.22%
Aircraft observed arriving from the South	42.37%

PASSUR FLIGHT TRACKING

9,344 operations recorded by Passur flight monitoring system

1,325 Passur observations of departures to the north and arrivals from the north when conditions allow for implementation of Noise Abatement Procedures



NOISE ABATEMENT COMPLIANCE AUDIT

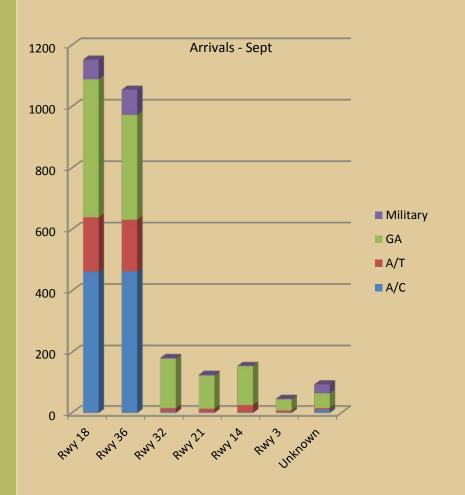
* * With 100% compliance of Noise Abatement Procedures, there are times aircraft are required depart to the south and arrive from the south. * *

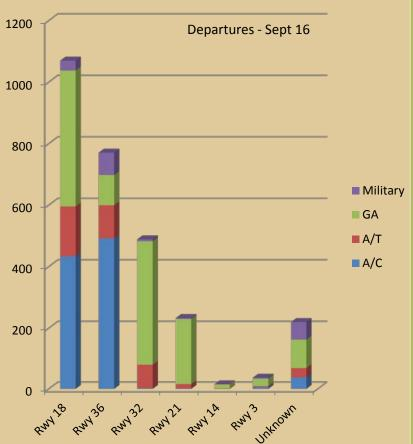
RUNWAY USE FACTORS									
	Wind	Visibility	Ceiling						
South Departure	67.86%	4.31%	0.00%						
South Arrival	69.50%	4.19%	16.22%						

* * Safety, traffic, airline requirements, and weather are all components which are factored into a pilot's decision when landing and taking off. * *



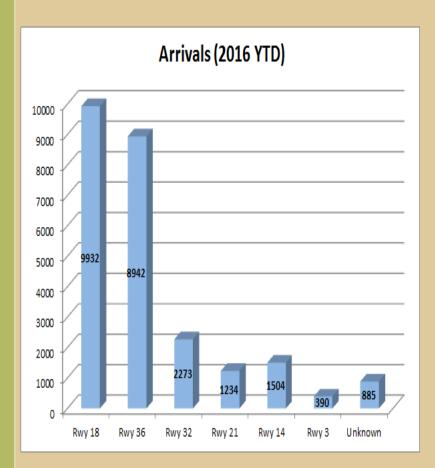
Runway Usage - Sept 2016

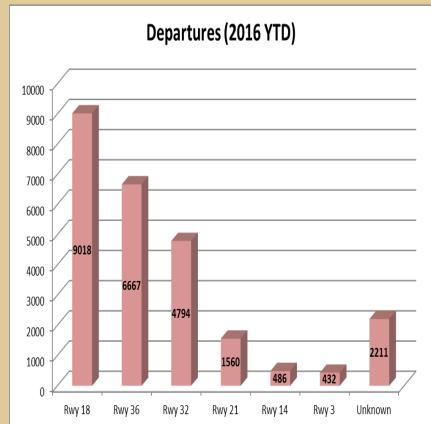






Runway Usage – 2016 YTD

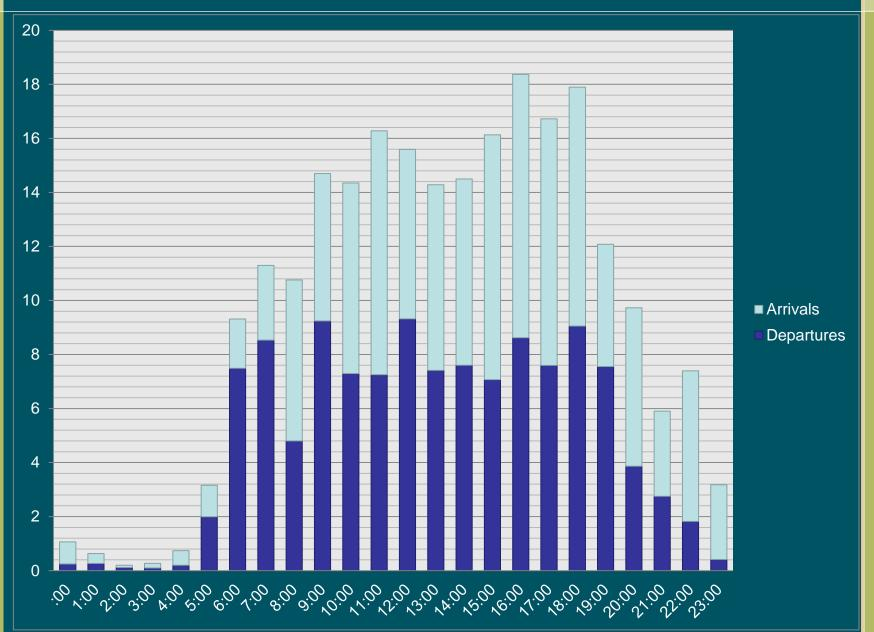






AVERAGE HOURLY OPERATIONS

APR 16 - SEP 16





CONTACT INFORMATION

24 Hour Aircraft Noise Line: 246-5841

Online Form: http://www.msnairport.com/community/noise.aspx

Madison Automated Weather: 249-0615



Questions?

