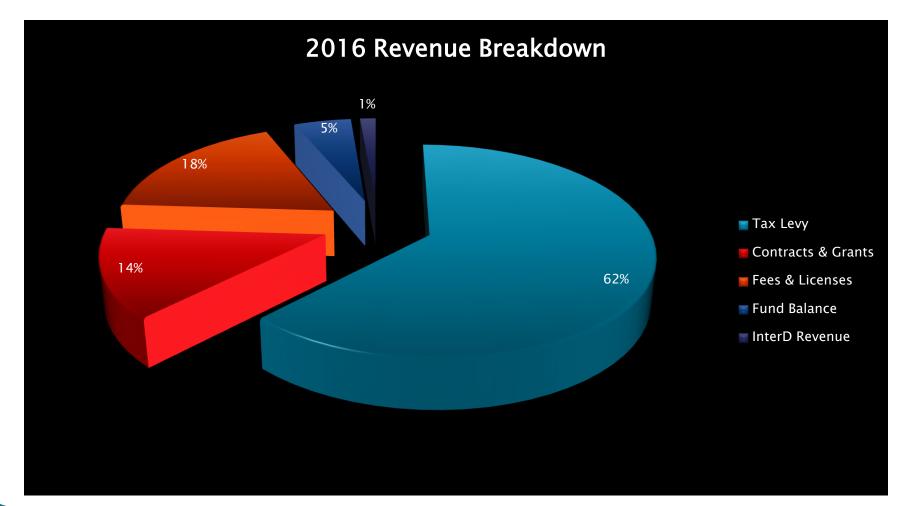
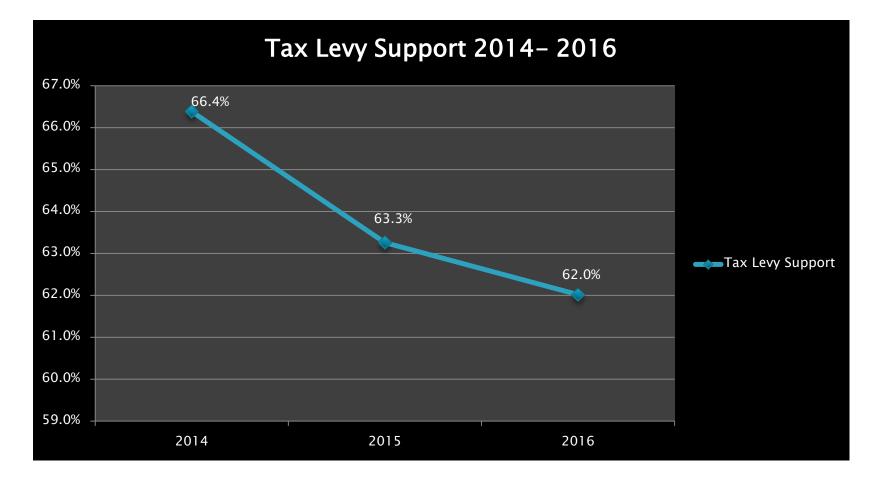
Public Health Madison & Dane County 2016 Financial Summary February 9th 2017

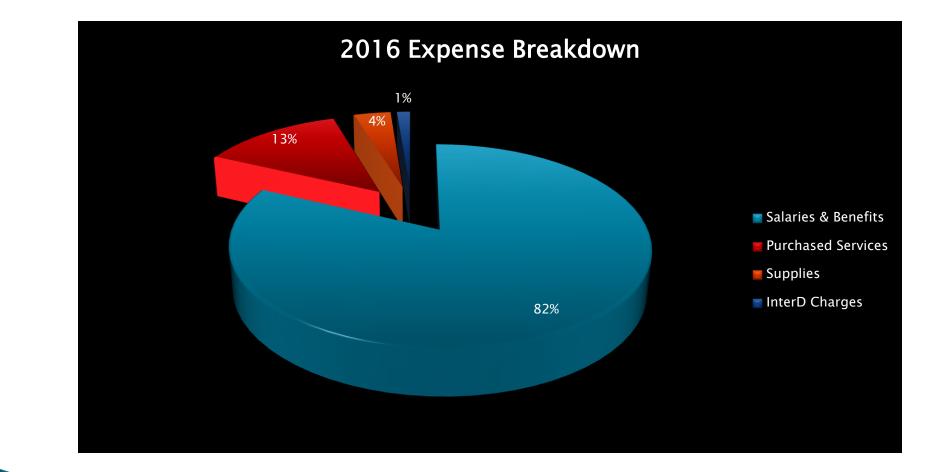
Revenue Source



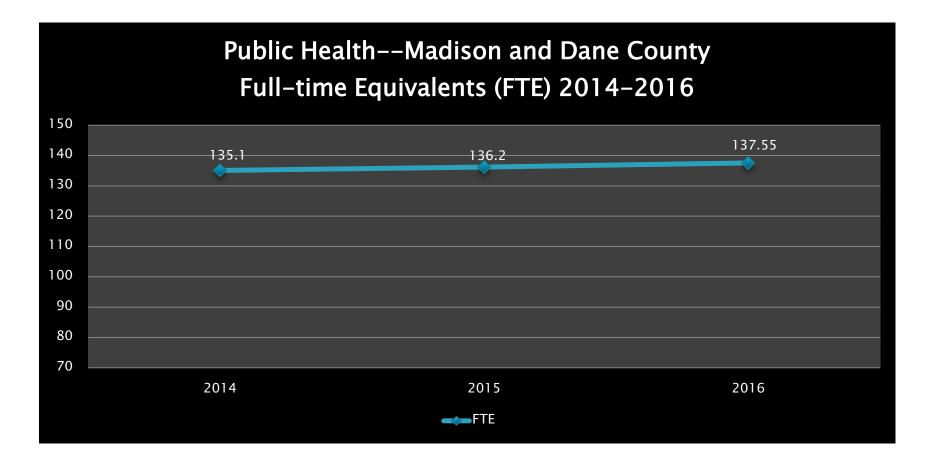
Tax Levy Support 2014-2016



Expense Type



Funded FTEs



Budget and Prior Year Comparison

Expense Type	2015	2016 Actual (Unaudited)	2016 Budget (Revised)	2016 Variance with Budget
Total Revenue	16,424,426	16,801,921	16,986,921	185,000
Total Expenses	15,896,756	15,887,235	16,986,921	1,099,686
Salaries & Benefits	12,909,352	13,012,719	13,866,989	854,270
Purchased Services	2336,475	2,129,300	2,104,893	(24,407)
Supplies	450,563	552,370	616,857	64,487
InterD Charges	200,366	192,846	398,182	205,336
Net Revenue	478,336	949,000 (Estimate)	0	N/A
Fund Balance	3,202,249	3,290,249 (Estimate)	N/A	N/A

Questions

