Dane County Data from a System Lens

For the Community Court Advisory Subcommittee



May 2023

Presented By : Tamarine Cornelius, Community Justice Council Research Analyst

Today's data dive

Enhanced Information is one of the principles of community courts. Better information can improve decision-making.

- Provide a system overview to give an idea of scale involved
- Highlight most racially disparate offenses
- Share information on substance abuse and behavioral health issues
 - Go over additional resources

Calls for service: 400,000

Property crimes: 10,000 Violent crimes: 1,300

Arrests, adult and juvenile combined: 14,000

New criminal court cases: 6,000

Ballpark annual numbers for Dane County

 Figures represent events rather than individuals

 Court cases are misdemeanor, felony, and criminal traffic cases

Caveat: system
 patterns changed
 during the
 pandemic so these
 are estimates



About the data

CCAP data

Charging data is from CCAP, about 30,000 cases initiated 2018-2022.

Types of cases

Analysis includes felony, misdemeanor, and criminal traffic cases.

Nonviolent

Offenses not in list of violent offenses developed by WI Pretrial Pilot Project.



Agelimited

Ages 17 to 35



Most racially : disparate offenses

As measured by Black-White disparity rate ratio

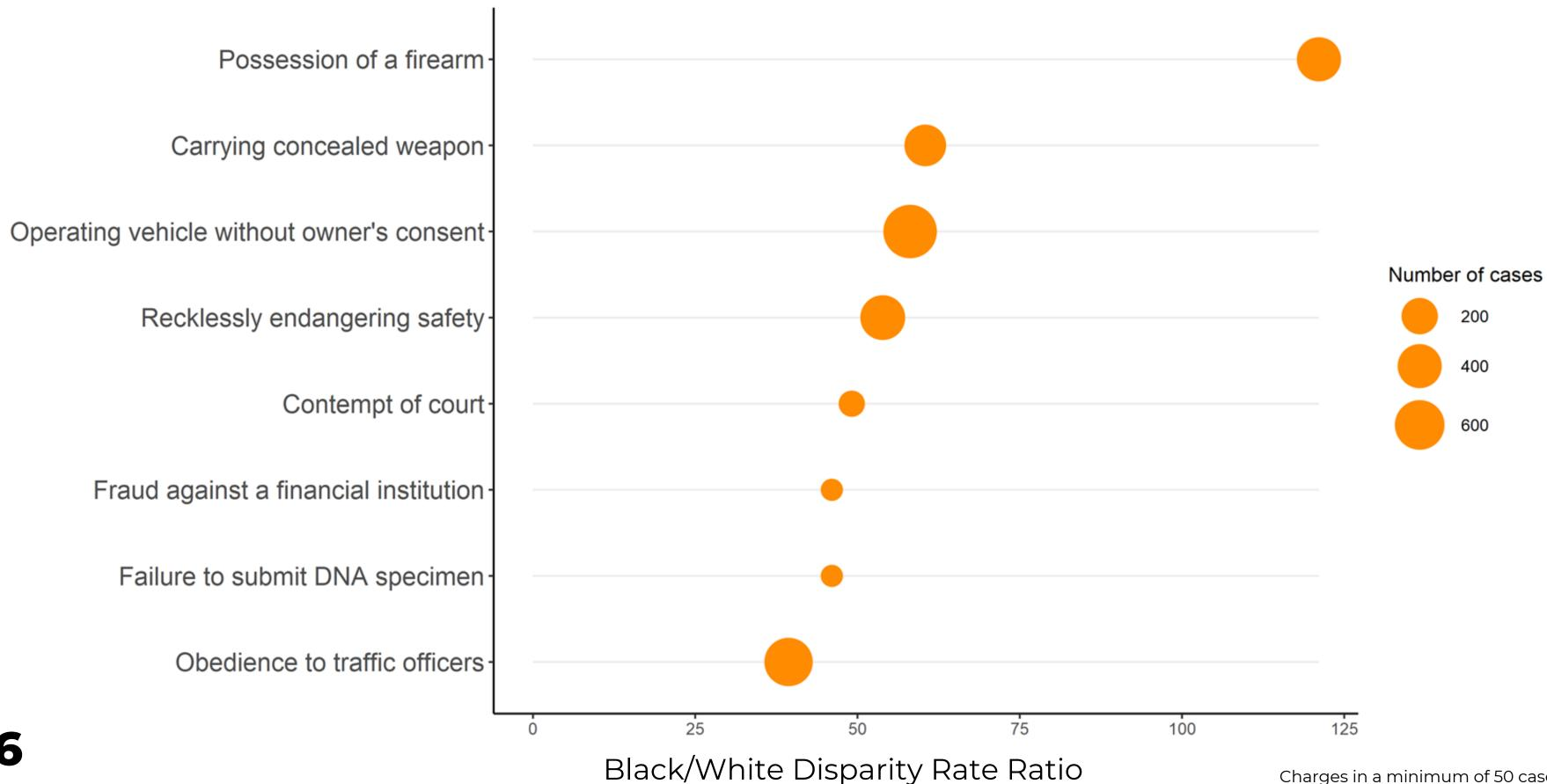
 $Rate per 100,000 residents = \frac{Court cases that include that offense \cdot 100,000}{Number of Residents}$

Disparity Rate Ratio =

 $te Ratio = rac{Rate_{Black}}{Rate_{White}}$

Non-violent categories of charges with largest black/white disparities

Chart shows disparity ratio, calculated by dividing the rate of Black residents of Dane County charted with this offense divided by the rate of White residents charged with this offense. For residents ages 17 to 35.

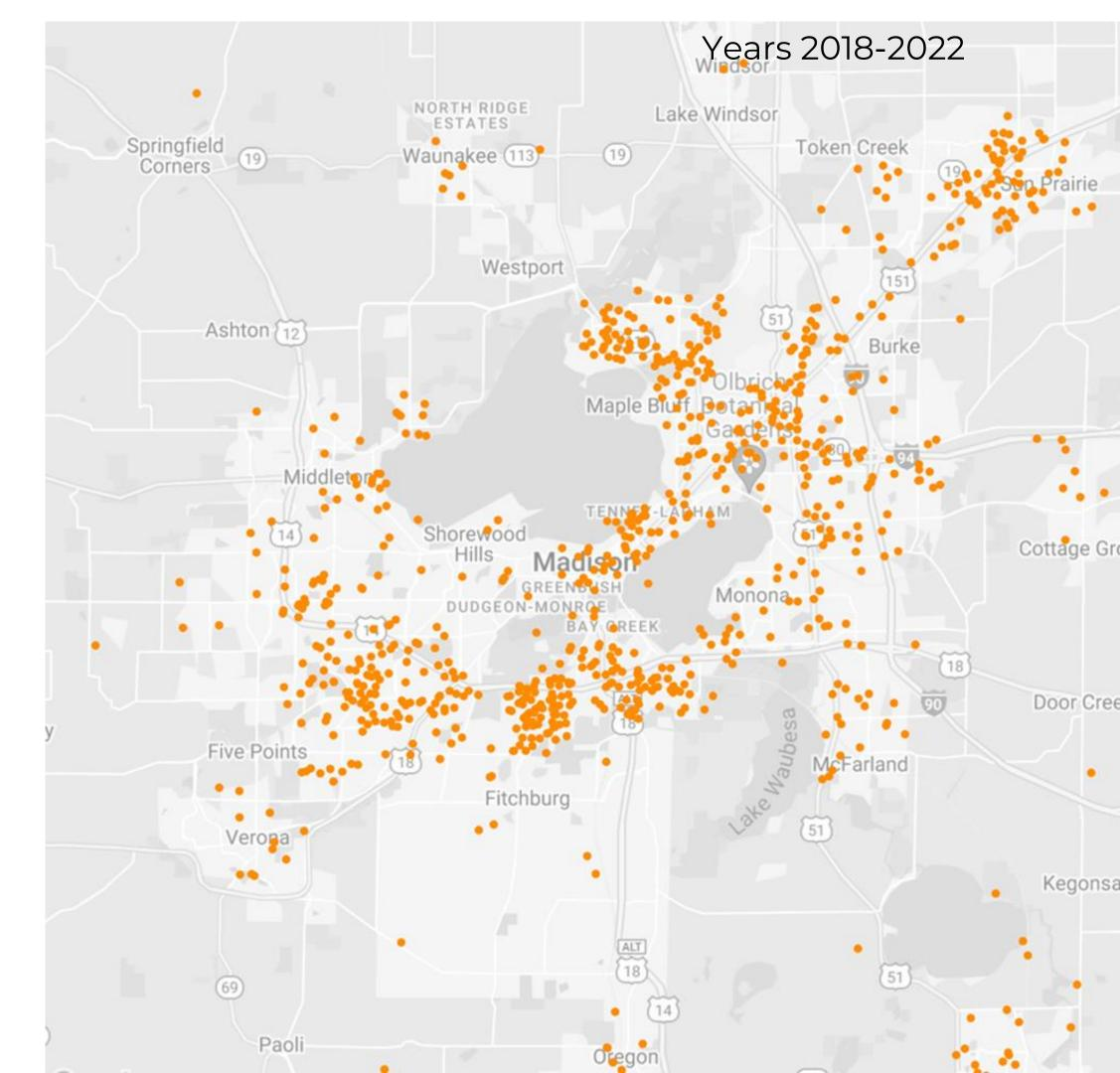


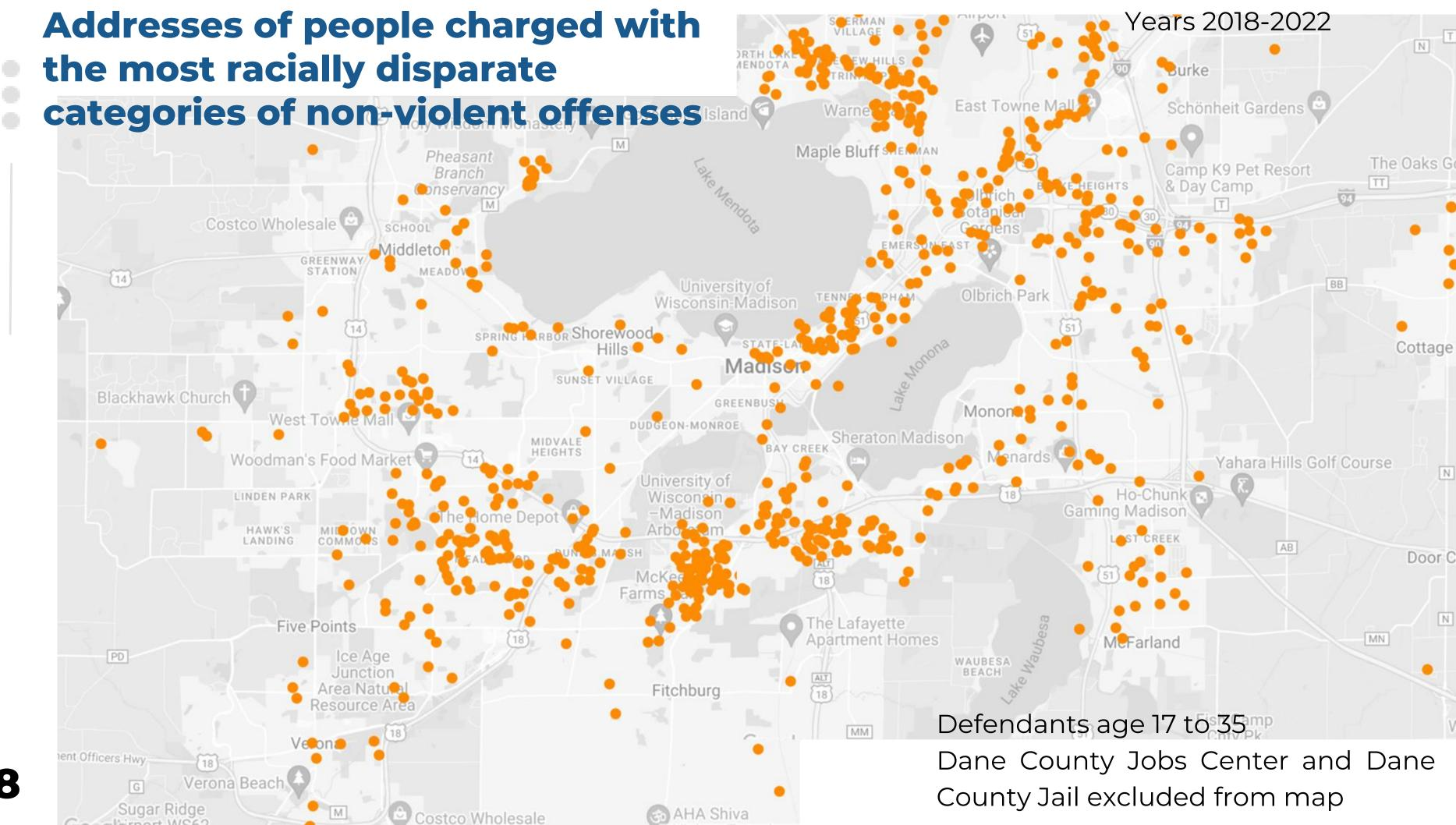
Years 2018-2022

Charges in a minimum of 50 cases

Addresses of people charged with the most racially disparate categories of non-violent offenses

Defendants age 17 to 35 Dane County Jobs Center and Dane County Jail excluded from map 2018 to 2022





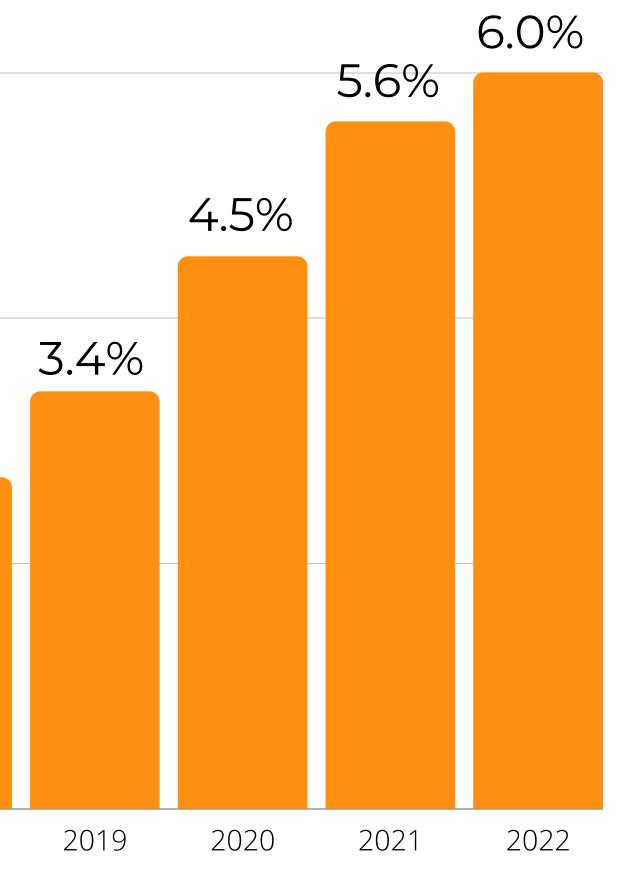
6%

Share of all criminal cases that include one of the most disparate category of charges

Of all felony, misdemeanor, and criminal traffic cases filed in a year for 17 to 35 year olds, this is the percentage of those cases that include one of those most-disparate charges.

Although relatively small, the share has steadily increased.

4% 2.7% 2% 0% 2018

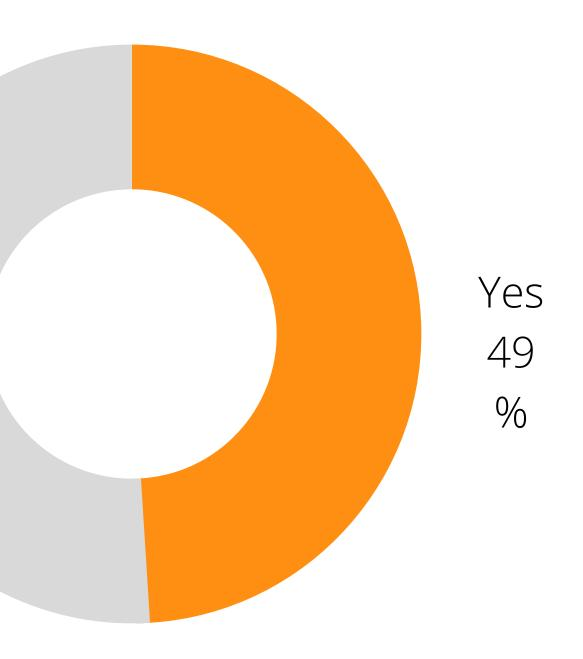


Have defendants in these cases had a previous case filed in the past three years?

About half the defendants in the most disparate charges had a different case filed in the previous three years.

No 51 %

Years 2018-2022



Median length of stay in jail in cases with most disparate charges

Possession of a firearm

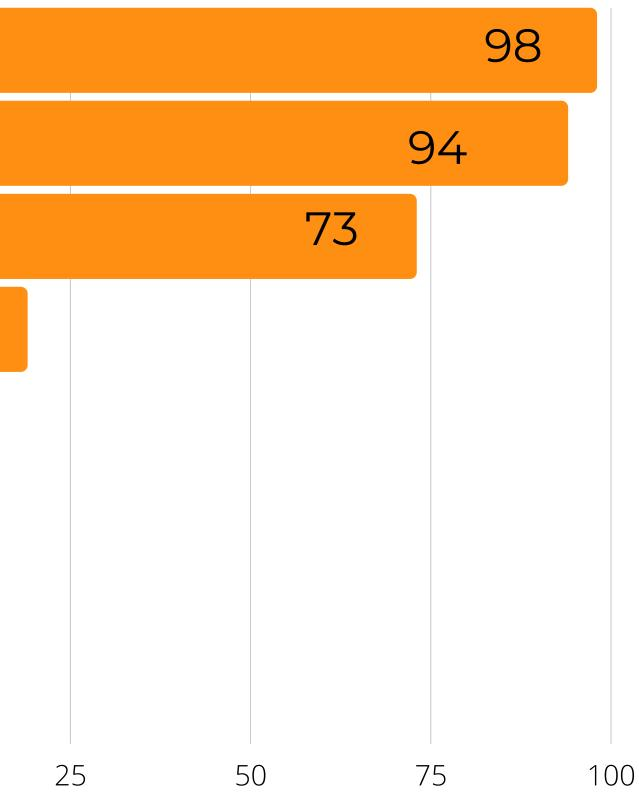
Recklessly endangering safety

Operative vehicle without owner's consent

This analysis included cases in which all charges were non-violent, and defendant is age 17 to 35.

The defendant may have other charges on their case in addition to the ones shown here. There may be other things keeping the person in jail. Obedience to traffic officers19Carrying concealed weapon8Contempt of court7Failure to submit DNA specimen6Fraud against a financial institution50

Years 2018-2022



Median length of stay in days for a booking

Three key takeaways about most racially disparate offenses

- Different offenses have different black-white disparity ratios
 - The most racially disparate non-violent offenses have to do with weapons, car theft, and reckless behavior
- Defendants in the most racially disparate offenses live in many different areas, with more concentration near McKee Farms, Park/Fish Hatch/Beltline, the Isthmus, and Warner Park.

Substance use and mental health

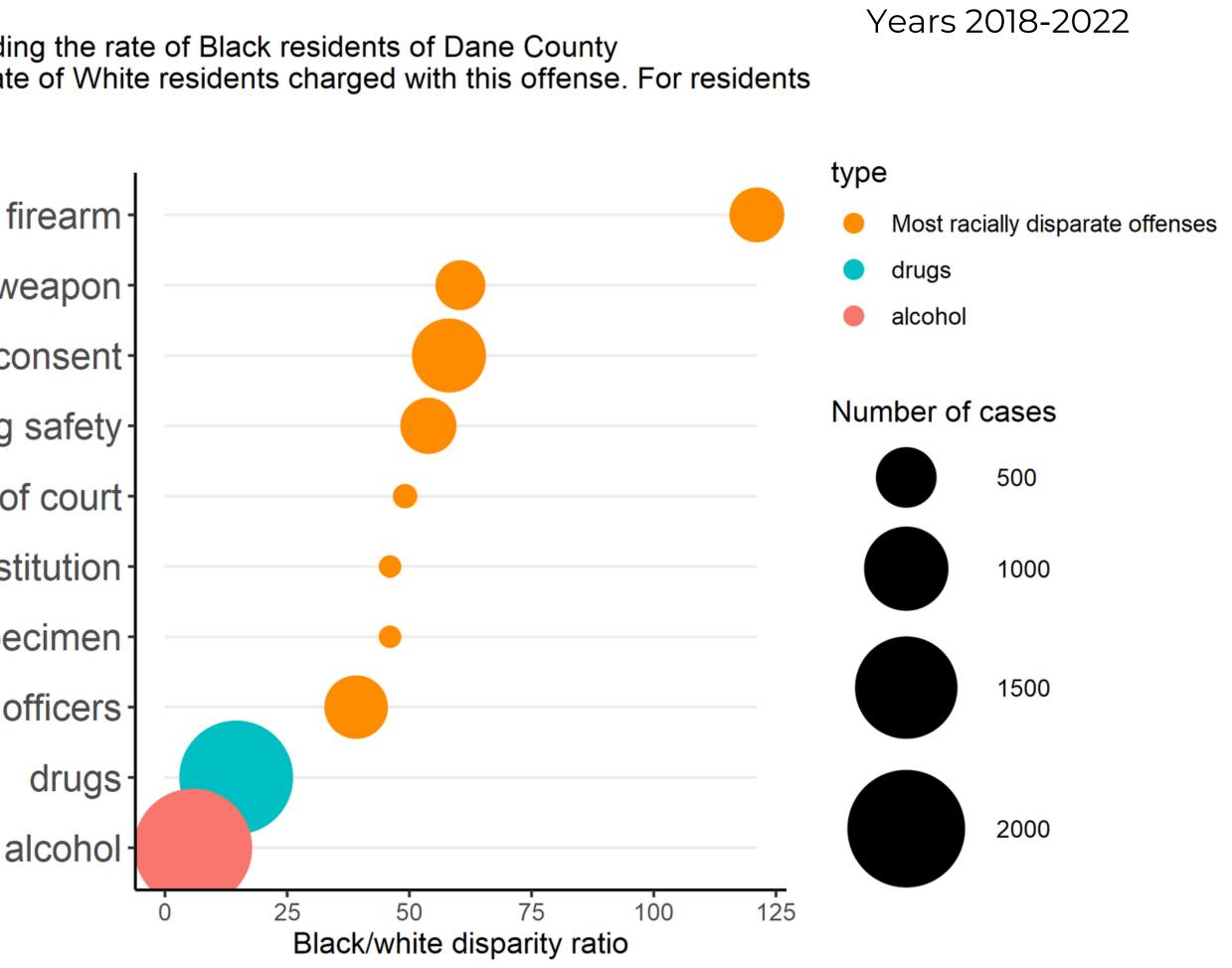
For purposes of this analysis, substance use cases are considered felony, misdemeanor, or criminal traffic cases with an offense name that includes any of the following keywords: OWI, PAC, intoxication, alcohol, or interlock device OR includes an offense in Chapter 961 of the Wisconsin statutes which has to do with drugs.



.

Comparison of disparity rate ratios

Chart shows disparity ratio, calculated by dividing the rate of Black residents of Dane County charted with this offense divided by the rate of White residents charged with this offense. For residents ages 17 to 35.

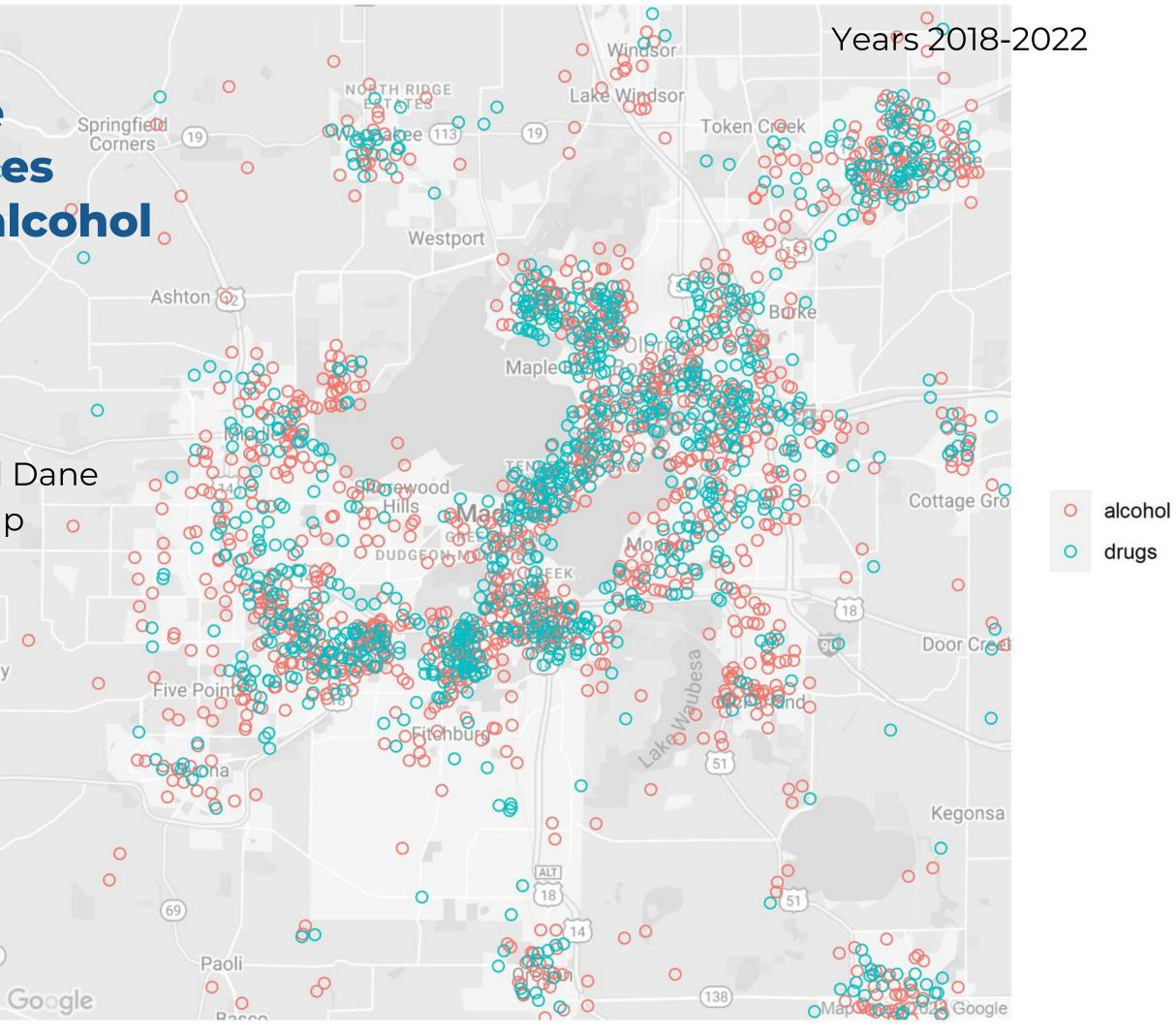


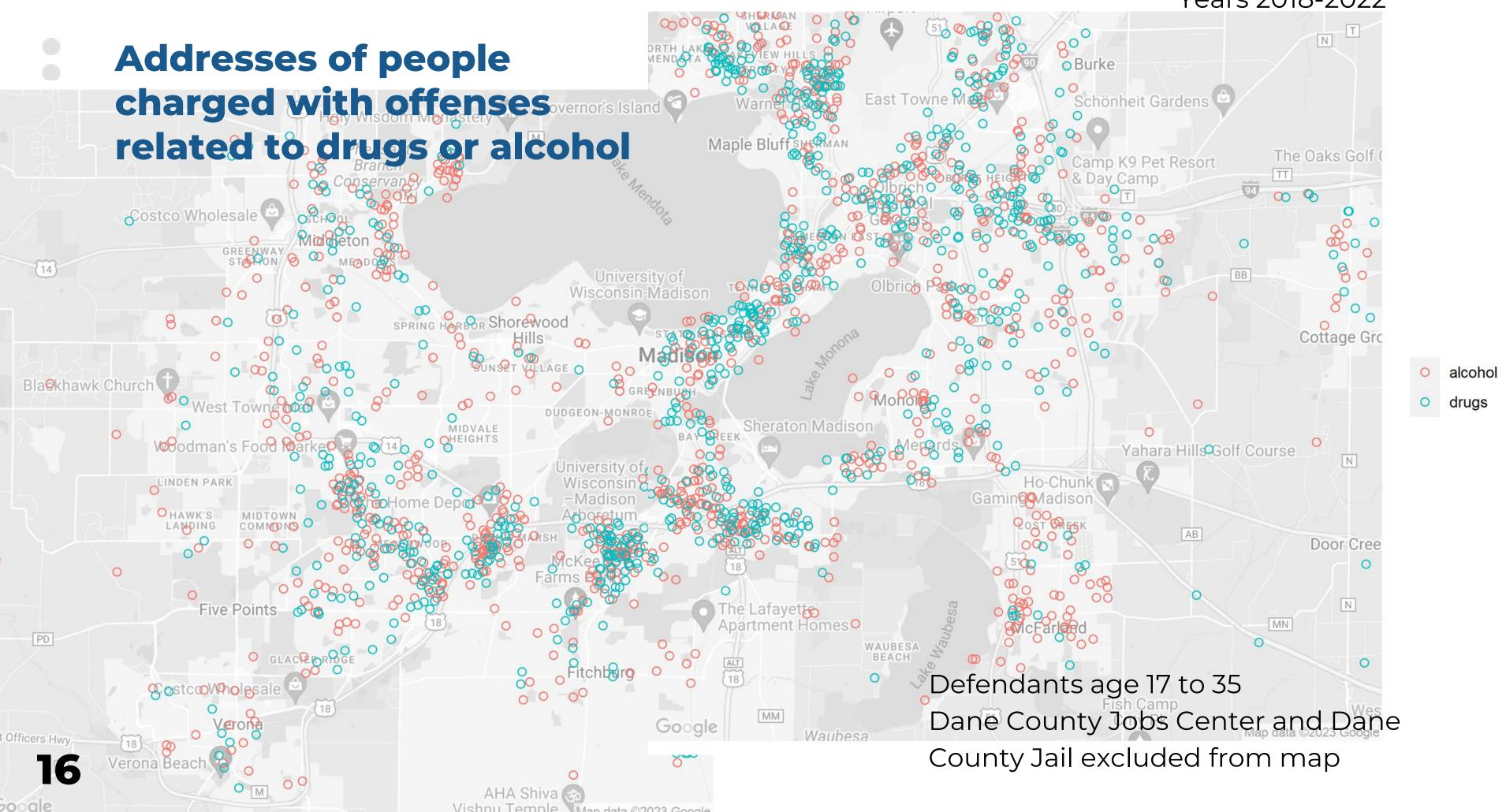
Possession of a firearm Carrying concealed weapon. Operating vehicle without owner's consent-Recklessly endangering safety Contempt of court-Fraud against a financial institution -Failure to submit DNA specimen Obedience to traffic officers drugs

Same chart as on slide 6, but with drug and alcohol charges added 14

Addresses of people Springfield Corners charged with offenses related to drugs or alcohol

Defendants age 17 to 35 Dane County Jobs Center and Dane County Jail excluded from map o



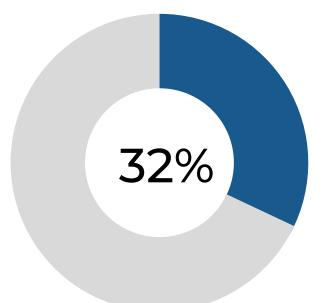


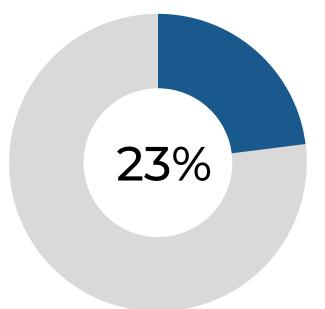


Mental health for people booked into Dane County jail

Data are from 2,200 mental health screens administered by the jail as part of a pilot program in 2021 and 2022.

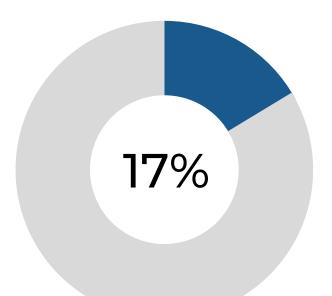
The Brief Jail Mental Health Screen has eight yes/no questions and is designed to alert staff to the need for further evaluation.





Flagged as needing additional mental health evaluation

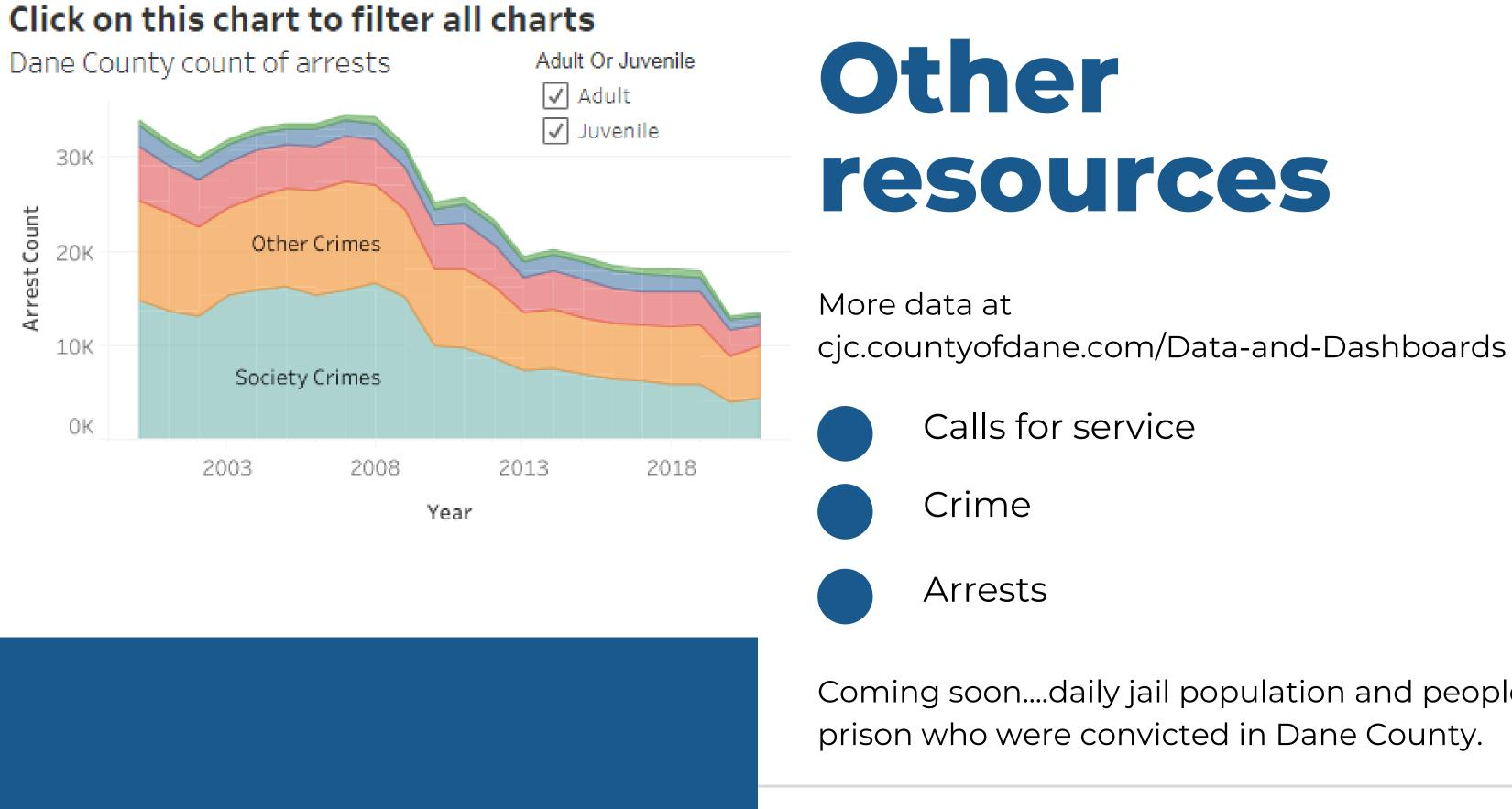
Respondents said they were taking prescribed meds for mental health



Respondents said they have had a hospital stay for mental health reasons

Three key takeaways about substance use and mental health

- Substance-related charges have a lower Black-White disparity ratio than some of the other chargwe looked at
 - Drug charges are more racially disparate than alcohol charges.
 - People getting booked into jail have documented mental health needs.



Coming soon....daily jail population and people in



Tamarine Cornelius

cornelius.tamarine@countyofdane.com



Reflection & discussion

Step 1, SOLO: Silently reflect on the questions and jot down your ideas.

Step 2 in PAIRS: Generate ideas in pairs, building on ideas from self-reflection

Step 3, in FOURSOMES: Gather into small groups of 4. and identify the similarities and differences between the ideas stemming from the pairs. agreements and discussing any divergent points of view.

Step 4, ALL: Each group shares their main idea(s) that emerged from your group discussion.



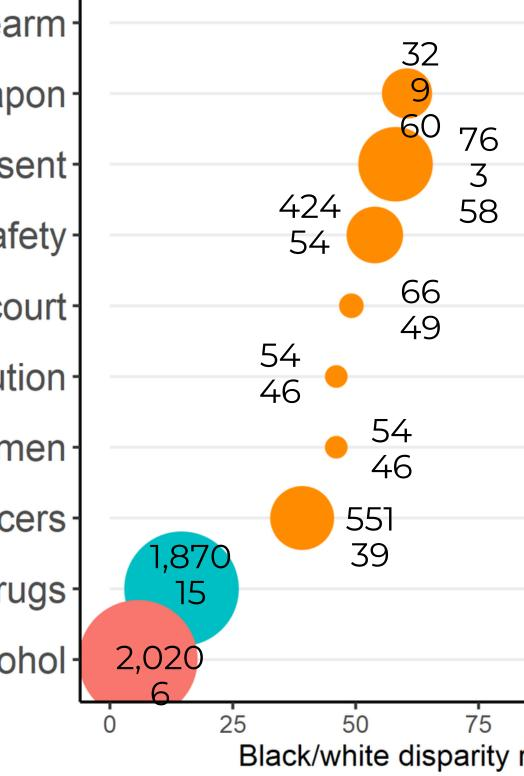
QUESTIONS

Does the data shared so far mirror what you are seeing in the community? If not, how do the two perspectives differ?

2. What hasn't been part of the data conversation so far and needs to be?

Comparison of disparity rate ratios

Chart shows disparity ratio, calculated by dividing the rate of Black residents of Dane County charted with this offense divided by the rate of White residents charged with this offense. For residents ages 17 to 35. 404 cases type Possession of a firearm 121 disparity ratio Most racially disparate offenses 32 9 60 drugs Carrying concealed weapon. alcohol 76 Operating vehicle without owner's consent-3 424 58 Number of cases Recklessly endangering safety 54 500 66 Contempt of court-49 54 Fraud against a financial institution -1000 46 54 Failure to submit DNA specimen-46 1500 Obedience to traffic officers 551 39 ,870 drugs 15 2000 2,020 alcohol-75 100 125 25 50 0 Black/white disparity ratio



Charges in cases filed 2018 through 2022, in at least 50 cases

¢ group	<pre> proup_description </pre>	¢ rate_ratio	Number ÷ of cases
941.29	Possession of a firearm	121.09913	404
941.23	Carrying concealed weapon	60.44296	329
943.23	Operating vehicle without owner's consent	58.11296	763
941.30	Recklessly endangering safety	53.72708	424
785.01	Contempt of court	49.12190	66
943.82	Fraud against a financial institution	46.05178	54
946.52	Failure to submit DNA specimen	46.05178	54
346.04	Obedience to traffic officers	39.11247	551